



CONTENTS

- 2 Draper
- 6 Trestle
- 8 Ridge
- 10 Marque
- 12 Prosper
- 15 Heart
- 16 Markor
- 18 Legend
- 19 Orbitz
- 19 Clayton
- 20 Applause
- 24 Alexa
- 28 Canopy Accessories
- 30 Club Bath
- 31 Dazzle Bath
- 32 Status
- 32 Merge
- 33 Maier LED
- 34 CFL Fitters
- 35 LED Fitters
- 35 Step Lights
- 36 LED Lamp
- 36 Stem Kit
- 36 Index



Draper

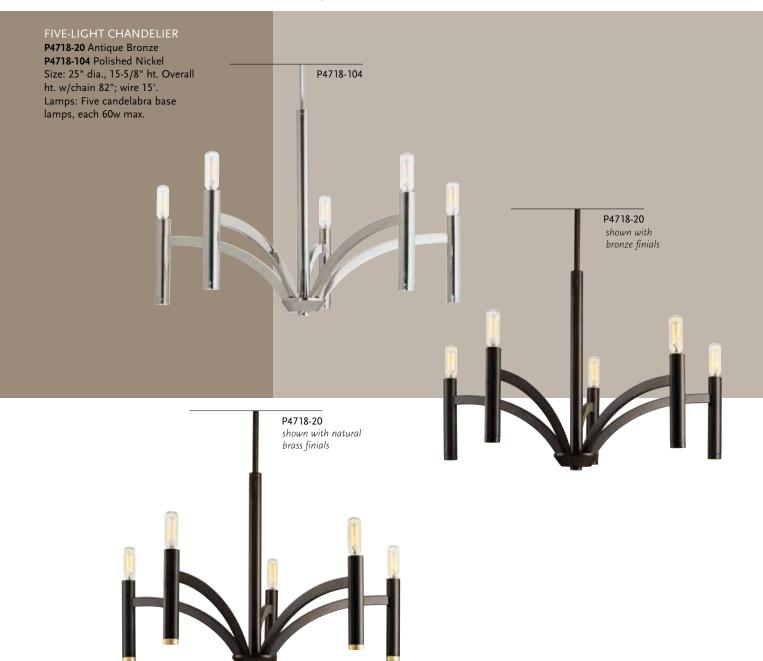


Shown: P4719-104 chandelier with P2101-104 bath bracket.

WITH CHARM AND INTRIGUE, NEW OPTIONS IN THE DRAPER FAMILY ARE INSPIRED BY MID-CENTURY CLASSIC DESIGNS.

TO ADD A GREATER DESIGN EFFECT, SELECT EITHER TUBULAR OR GLOBE STYLE LAMPS TO CREATE A TRULY SIGNATURE STATEMENT FOR YOUR HOME.

FOR ADDED VERSATILITY, THE ANTIQUE BRONZE FIXTURES INCLUDE TWO FINIAL OPTIONS – NATURAL BRASS AND ANTIQUE BRONZE.



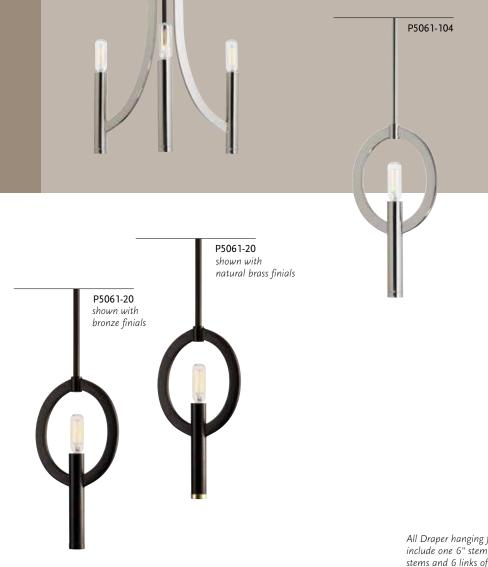
All Draper hanging fixtures include one 6" stem, four 12" stems and 6 links of chain.

Draper

P4717-20 shown with natural brass finials

THREE-LIGHT CHANDELIER P4717-20 Antique Bronze P4717-104 Polished Nickel Size: 13" dia., 16-1/4" ht. Overall ht. w/chain 82-1/4"; wire 15'. Lamps: Three candelabra base lamps, each 60w max.

MINI-PENDANT P5061-20 Antique Bronze P5061-104 Polished Nickel Size: 6-1/2" dia., 12-1/4" ht. Overall ht. w/chain 78"; wire 10'. Lamp: One candelabra base lamp, 60w max.



P4717-104

WITH CHARM AND INTRIGUE, NEW OPTIONS IN THE DRAPER FAMILY ARE INSPIRED BY MID-CENTURY MODERN CLASSIC DESIGNS.

TO ADD A GREATER DESIGN EFFECT, SELECT EITHER TUBULAR OR GLOBE STYLE LAMPS TO CREATE A TRULY SIGNATURE STATEMENT FOR YOUR HOME.

P4719-20 Antique Bronze P4719-104 Polished Nickel Two-tier. Size: 32" dia., 21-3/4" ht. Overall ht. w/chain 88"; wire 15'. Lamps: Nine candelabra base lamps, each 60w max.



P4719-20



All Draper hanging fixtures include one 6" stem, four 12" stems and 6 links of chain.

Trestle





Shown: P5168-71 pendants.

FIXTURES WITHIN THE TRESTLE
COLLECTION OFFER A HANDSOME
LOOK FOR INDUSTRIAL OR RUSTIC
LIVING SPACES. THE GILDED IRON
FINISH IS ENHANCED BY HANDPAINTED GOLDEN OAK ACCENTS.

FOUR-LIGHT LINEAR CHANDELIER P4720-71 Gilded Iron with hand-

P4720-71 Gilded Iron with handpainted golden oak accents Size: 32-1/2" L., 15" W., 20-3/8" ht. Overall ht. w/chain 95"; wire 15'. Lamps: Four medium base lamps, each 60w max.

ONE-LIGHT PENDANT

P5152-71 Gilded Iron with handpainted golden oak accents Size: 14" dia., 8-3/4" ht. Overall ht. w/chain 72"; wire 10'. Lamp: One medium base lamp, 60w max.

OUR-LIGHT PENDANT

P5168-71 Gilded Iron with handpainted golden oak accents Size: 20" dia., 17" ht. Overall ht. w/stem 92"; wire 15'. Lamps: Four medium base lamps, each 60w max.







Ridge





A CLASSICALLY DESIGNED FIXTURE FAMILY FOR URBAN CHIC ENVIRONMENTS, RIDGE FEATURES A CLEAN, YET RUSTIC, MODERN FRAME. THE OPEN DESIGN ENCASES AN ETCHED ANTIQUE WATERMARK GLASS SHADE WITH A TAPERED SQUARE FORM.





P3571-84

FOUR-LIGHT CHANDELIER **P4657-84** Espresso

Size: 16" dia., 19-3/4" ht. Overall ht. w/chain 94"; wire 15'. Lamps: Four medium base lamps, each 100w max.

FOUR-LIGHT LINEAR CHANDELIER

P4698-84 Espresso Size: 36" L., 4" W., 11" ht. Overall ht. w/stem 77"; wire 15'. Lamps: Four medium base lamps, each 100w max.

MINI-PENDANT **P5009-84** Espresso Size: 6-1/4" dia., 10-3/4" ht. Overall ht. w/stem 77"; wire 10'. Lamp: One medium base lamp, 100w max.

P7143-84 Espresso Size: 6-1/4" W., 10-3/4" ht.

WALL BRACKET Extends 5-3/8". H/CTR 5-3/8". Lamp: One medium base lamp, 100w max.





All Ridge stem-hung fixtures include one 6" stem, four 12" stems and 6 links of chain.

progresslighting.com



FOUR-LIGHT FOYER **P3571-84** Espresso Size: 20-1/2" dia., 34-3/8" ht. Overall ht. w/chain 108-1/2"; wire 15'. Lamps: Four medium base lamps, each 100w max.

FIVE-LIGHT CHANDELIER **P4658-84** Espresso Size: 22" dia., 23-3/8" ht. Overall ht. w/chain 98"; wire 15'. Lamps: Five medium base lamps, each 100w max.

progresslighting.com

Marque



Shown: P3598-20 foyer fixture

MAKING A DISTINCT MARK ON TODAY'S INTERIORS, THIS NEW FASHION PENDANT COLLECTION EXUDES A CHIC SOPHISTICATION.

WITH ANTIQUE TEXTURED GLASS AND AN ANTIQUE BRONZE FRAME, THIS VINTAGE PENDANT FAMILY CAN BE USED AS A SLEEK SUBSTITUTE FOR CHANDELIERS IN A VARIETY OF LIVING SPACES, INCLUDING FOYERS AND HALLWAYS.

P3598-20 Antique Bronze Size: 12" dia., 19-3/4" ht. Overall ht. w/stem 86"; wire 15'. Lamp: One medium base lamp, 100w max.

THREE-LIGHT FOYER

P3601-20 Antique Bronze Size: 18" dia., 28-3/4" ht. Overall ht. w/stem 95"; wire 15'. Lamps: Three medium base lamps, each 100w max.

MINI-PENDANT
P5073-20 Antique Bronze Size: 7-3/4" dia., 9-1/4" ht. Overall ht. w/stem 75-1/4"; wire 10'. Lamp: One medium base lamp, 100w max.







All Marque stem-hung fixtures include one 6" stem, four 12" stems and 6 links of chain.

Prosper



SEMI-FLUSH CONVERTIBLE

P3422-20 Antique Bronze Size: 13-3/8" dia., 11-3/4" ht. Overall ht. w/stem 78-1/2"; wire 15'. Lamps: Two medium base lamps, each 100w max.

THREE-LIGHT INVERTED PENDANT

P3700-20 Antique Bronze Size: 17-3/8" dia., 23-1/2" ht. Overall ht. w/stem 89-1/2"; wire 15'. Lamps: Three medium base lamps, each 60w max.

FIVE-LIGHT CHANDELIEF

P4702-20 Antique Bronze Size: 30" dia., 24-1/2" ht. Overall ht. w/stem 90-1/2"; wire 15'. Lamps: Five G9 halogen lamps, each 60w max.



A FRAME INSPIRED BY MODERN GRAPHIC DESIGN THRIVES IN THIS COLLECTION BY PROVIDING ARTFUL DETAILS TO ENHANCE VISUAL SPACE.

EXQUISITE HANDMADE, POLISHED SEEDED GLASS IS ETCHED INSIDE FOR PLEASING ILLUMINATION.





P4703-20





P5086-20

P4701-20

All Prosper hanging fixtures include one 6" stem, four 12" stems and 6 links of chain.

THREE-LIGHT CHANDELIER
P4701-20 Antique Bronze
Size: 25" dia., 20-1/2" ht. Overall
ht. w/stem 86"; wire 15'.
Lamps: Three G9 halogen lamps,
each 60w max.

NINE-LIGHT CHANDELIER P4703-20 Antique Bronze Two-tier.
Size: 34-1/2" dia., 27-7/8" ht.
Overall ht. w/stem 94"; wire 15'.
Lamps: Nine G9 halogen lamps, each 60w max.

MINI-PENDANT P5086-20 Antique Bronze Size: 9" dia., 7" ht. Overall ht. w/stem 73"; wire 10'. Lamp: One G9 halogen lamp, 60w max.

13

TRADITIONAL / CASUAL TRADITIONAL / CASUAL

Prosper

A FRAME INSPIRED BY MODERN GRAPHIC DESIGN
THRIVES IN THIS COLLECTION BY PROVIDING ARTFUL
DETAILS TO ENHANCE VISUAL SPACE.

Heart

ONE-LIGHT BATH

P2150-20 Antique Bronze Size: 9" W., 14-1/4" ht. Extends 10-1/4". H/CTR 4-1/2". Lamp: One G9 halogen lamp, 60w max.

TWO-LIGHT BATH

P2151-20 Antique Bronze Size: 19-5/8" W., 7-1/2" ht. Extends 10". H/CTR 4-3/8". Lamps: Two G9 halogen lamps, each 60w max.

THREE-LIGHT BATH

P2152-20 Antique Bronze Size: 30-1/8" W., 7-3/8" ht. Extends 10". H/CTR 4-3/8". Lamps: Three G9 halogen lamps, each 60w max.

OUR-LIGHT BATH

P2153-20 Antique Bronze Size: 40-5/8" W., 7-3/8" ht. Extends 10". H/CTR 4-3/8". Lamps: Four G9 halogen lamps, each 60w max.







THREE-LIGHT INVERTED PENDANT

P3955-15 Polished Chrome Size: 17-3/4" dia., 21-3/4" ht. Overall ht. w/chain 66"; wire 96". Lamps: Three medium base lamps, each 100w max.

THREE-LIGHT CHANDELIE

P4664-15 Polished Chrome Size: 22" dia., 18" ht. Overall ht. w/chain 63"; wire 96". Lamps: Three medium base lamps, each 100w max.

FIVE-LIGHT CHANDELIE

P4666-15 Polished Chrome Size: 25-1/2" dia., 19-1/8" ht. Overall ht. w/chain 63"; wire 96". Lamps: Five medium base lamps, each 100w max.

MINI-PENDANT

P5131-15 Polished Chrome Includes 42" chain and two 6" stems. Size: 6" dia., 6" ht. Overall ht. w/chain or stem 63"; wire 96". Lamp: One medium base lamp, 100w max.

15











A POPULAR PENDANT COLLECTION WITH CFL SOURCE NOW AVAILABLE. NEW COLORS INCLUDE CRIMSON, KHAKI, SUMMER LINEN AND HARVEST LINEN.

Acrylic bottom diffuser. For use with P5101 and P5198 only. Size: 10" dia., 8" ht. P8828-30 Summer Linen P8828-39 Crimson P8828-56 Khaki

P8828-59 Harvest Linen

shown with pendant kit (sold separately)

P8828-30

P8828-39

P8828-59

shown with pendant kit

(sold separately)

shown with pendant kit

Acrylic bottom diffuser. For use with P5101 or P5107 and P5198 or P5199 (see Catalog 131). Size: 22" dia., 10" ht.

P8830-30 Summer Linen **P8830-39** Crimson P8830-56 Khaki P8830-59 Harvest Linen







P8830-56 shown with pendant kit (sold separately)

P8830-30

shown with pendant kit

(sold separately)



P8830-39

shown with pendant kit

(sold separately)

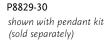


Size: 16" dia., 10" ht. P8829-30 Summer Linen

P8829-56 Khaki

P8829-59 Harvest Linen







P8829-39

P8829-59





For more Markor shade and stem kit options see Catalog 131.

Pendant Kits for Markor Shades

Shades and pendant kits are sold separately. 9" and 10" shades can be used only with pendant kit P5101 or P5198 (see Catalog 131). 16" and 22" shades can be used with pendant kit P5101, P5107, P5198 or P5199 (see Catalog 131 for incandescent versions).

ONE-LIGHT CFL PENDANT KIT P5101-09 Brushed Nickel P5101-20 Antique Bronze One-light pendant kit for use with all Markor shades. Size: 1-5/8" dia., 5-5/8" ht. Overall ht. w/stem and lamps 68"; wire 10'. Lamp: One 26w GU24 CFL lamp.

THREE-LIGHT CFL PENDANT KIT P5107-09 Brushed Nickel P5107-20 Antique Bronze Three-light pendant kit for use with most 16" and 22" shades only. Size: 4-3/4" dia., 6-1/4" ht. Overall ht. w/stem and lamps 68"; wire 10'. Lamps: Three 26w GU24 CFL lamps.



16" DRUM SHADE Acrylic bottom diffuser. P5198 or P5199 (see Catalog 131).

P8829-39 Crimson

16

CONTEMPORARY / SOFT TRADITIONAL / CLASSIC

P4254-09

Segend

A TWO-LIGHT ISLAND FIXTURE ROUNDS OUT THE POPULAR FAMILY KNOWN FOR ITS STUNNING, SCULPTED GLASS. SMOOTH AND POLISHED ON THE OUTSIDE, YET DISPLAYING A SUBTLE, NATURE-INSPIRED PATTERN ON THE INSIDE, THIS ELEGANT DESIGN APPEARS TO COME ALIVE WHEN ILLUMINATED.



TWO-LIGHT LINEAR CHANDELIER P4254-09 Brushed Nickel P4254-20 Antique Bronze Size: 36" L., 14" W., 16-7/8" ht. Overall ht. w/chain 92"; wire 15'. Lamps: Two medium base lamps, each 100w max.





P4659-09

FIVE-LIGHT CHANDELIER

P4659-09 Brushed Nickel

Size: 23-1/4" dia., 18-1/2" ht. Overall

ht. w/chain 85"; wire 15'.

Lamps: Five medium base lamps,
each 100w max.

Includes one 6" stem, four 12" stems and 6 links of chain.



NINE-LIGHT CHANDELIER **P4712-84** Espresso

Two-tier. Shades do not pivot.

Size: 37-1/4" dia., 33" ht. Overall ht. w/chain 156"; wire 15'.

Lamps: Nine medium base lamps, each 100w max.

For additional Legend, Orbitz and Clayton fixtures see Catalog 131.

19

P4712-84

Applause

INDIVIDUALS DEMONSTRATE APPRECIATION AND PRAISE FOR ELEMENTS THAT ARE WORTHY OF ACCLAIM. A COLLECTION DESERVING OF RECOGNITION, APPLAUSE IS COMPRISED OF ETCHED PARCHMENT GLASS PAIRED WITH A CLASSIC IRON FORM.



P4036-09 Brushed Nickel Size: 24-1/2" dia., 24-5/8" ht. Overall ht. w/chain 99"; wire 15'. Lamps: Five medium base lamps,

P4037-09 Brushed Nickel Size: 29-1/4" dia., 31-3/4" ht. Overall ht. w/chain 145-1/2"; wire 15'. Lamps: Nine medium base lamps, each 100w max.

Includes one 6" stem, four 12" stems and 6 links of chain. Size: 7" dia., 6-1/2" ht. Overall ht. w/stem 72-1/2"; Lamp: One medium base lamp, 100w max.

Applause



TWO-LIGHT FLUSH MOUNT P3617-09 Brushed Nickel P3617-20 Antique Bronze Size: 14" dia., 9" ht. Lamps: Two medium base lamps, each 60w max.

TWO-LIGHT LINEAR CHANDELIER P4321-09 Brushed Nickel P4321-20 Antique Bronze Size: 36" L., 14" W., 18-1/4" ht. Overall ht. w/chain 93"; wire 15'. Lamps: Two medium base lamps, each 100w max.



P4321-09

ONE-LIGHT BATH

P2095-09 Brushed Nickel Size: 7" W., 9-1/8" ht. Extends 7-7/8". H/CTR 5-3/4". Lamp: One medium base lamp, 100w max.

TWO-LIGHT BATH

P2096-09 Brushed Nickel Size: 16-1/4" W., 8-1/2" ht. Extends 9". H/CTR 6". Lamps: Two medium base lamps, each 100w max.

THREE-LIGHT BATH

P2097-09 Brushed Nickel Size: 24" W., 8-1/2" ht. Extends 9". H/CTR 6". Lamps: Three medium base lamps, each 100w max.

FOUR-LIGHT BATH

P2105-09 Brushed Nickel P2105-20 Antique Bronze Size: 34" W., 8-1/2" ht. Extends 9". H/CTR 6". Lamps: Three medium base lamps, each 100w max.







P2105-20





All bath fixtures mount up or down.

Shown: P4459-20 chandelier and P2959-20 sconce.

TRADITIONAL AND MODERN STYLES COME TOGETHER IN THE ALEXA COLLECTION. FEATURING A NEW -20 ANTIQUE BRONZE FINISH, THE ALEXA FAMILY OFFERS A FRESH TWIST TO CONTEMPORARY INDUSTRIAL STYLING.

ETCHED UMBER LINEN FINISHED GLASS – COMPLEMENTED WITH A CRISP, CLEAR EDGE ACCENT STRIP - ADDS A WARM FEEL TO THIS MODERN FIXTURE FAMILY.

FOUR-LIGHT FOYER

P3977-20 Antique Bronze Size: 18" W., 44-3/8" ht. Overall ht. w/chain 119"; wire 15'. Lamps: Four medium base lamps, each 100w max.

THREE-LIGHT CHANDELIER

P4458-20 Antique Bronze Size: 17" dia., 19-5/8" ht. Overall ht. w/chain 95"; wire 15'. Lamps: Three medium base lamps, each 100w max.

FIVE-LIGHT CHANDELIER P4459-20 Antique Bronze

P4459-20 Antique Bronze
Size: 20" dia., 19-7/8" ht.
Overall ht. w/chain 95"; wire 15'.
Lamps: Five medium base
lamps, each 100w max.

MINI-PENDANT

P5147-20 Antique Bronze Includes two 6", one 12" and two 15" stems with 90° swivel. Size: 4" dia., 7-5/8" ht. Overall ht. w/stem 64"; wire 10'. Lamp: One medium base lamp, 100w max.





P3977-20



P4458-20



Z.

P3846-20

THREE-LIGHT FOYER
P3846-20 Antique Bronze

Size: 18" dia., 24-3/8" ht. Overall ht. w/chain 99"; wire 15'. Lamps: Three medium base lamps, each 100w max.

NINE-LIGHT CHANDELIER **P4626-20** Antique Bronze

Two-tier.
Size: 28" dia., 28-1/2" ht. Overall ht. w/chain 102"; wire 15'.
Lamps: Nine medium base lamps, each 60w max.

FOUR-LIGHT LINEAR CHANDELIER **P4619-20** Antique Bronze Size: 34" L., 4-1/2" W., 20" h

26

P4619-20 Antique Bronze
Size: 34" L., 4-1/2" W., 20" ht.
Overall ht. w/chain 93"; wire 15'.
Lamps: Four medium base
lamps, each 60w max.

TRADITIONAL AND MODERN STYLES COME
TOGETHER IN THE ALEXA COLLECTION.
FEATURING A NEW -20 ANTIQUE BRONZE FINISH,
THE ALEXA FAMILY OFFERS A FRESH TWIST TO
CONTEMPORARY INDUSTRIAL STYLING.

ETCHED UMBER LINEN FINISHED GLASS – COMPLEMENTED WITH A CRISP, CLEAR EDGE ACCENT STRIP - ADDS A WARM FEEL TO THIS MODERN FIXTURE FAMILY.



P2851-20 Antique Bronze Size: 12-1/4" dia., 11" ht. Lamps: Two medium base lamps, each 100w max.

ONE-LIGHT BATH

P2959-20 Antique Bronze Size: 4-1/2" W., 9-3/8" ht. Extends 6-1/8". H/CTR 5-7/8". Lamp: One medium base lamp, 100w max.

TWO-LIGHT BATH

P2977-20 Antique Bronze Size: 13" W., 9-1/2" ht. Extends 6-1/8". H/CTR 7-1/4". Lamps: Two medium base lamps, each 100w max.

THREE-LIGHT BATH

P2978-20 Antique Bronze Size: 22" W., 9-1/2" ht. Extends 6-1/8". H/CTR 7-1/4". Lamps: Three medium base lamps, each 100w max.

FOUR-LIGHT BATH

P2998-20 Antique Bronze Size: 31" W., 9-1/2" ht. Extends 6-1/8". H/CTR 7-1/4". Lamps: Four medium base lamps, each 100w max.



P2977-20



P2978-20



progresslighting.com



P2959-20



P4626-20

P4619-20

PENDANTS HAVE THE POWER TO CHANGE THE LOOK OF A ROOM INSTANTLY. TODAY, THEY CAN BE SEEN IN BATH AND VANITY AREAS, KITCHENS AND FOYERS – IN SINGLES OR IN MULTIPLES OF TWO OR MORE.

CANOPY

PROGRESS LIGHTING'S CANOPY ACCESSORY OFFERS A CONVENIENT WAY TO MOUNT GROUPINGS OF PENDANTS.

THE ROUND ACCESSORY
ACCOMMODATES 3 FIXTURES,
WHILE THE LINEAR OPTION CAN
MOUNT EITHER 2 OR 3 PENDANTS.
AVAILABLE IN -09 BRUSHED NICKEL
AND -20 ANTIQUE BRONZE FINISHES.



P8403-09 Brushed Nickel **P8403-20** Antique Bronze Size: 15-1/2" dia., 1-3/8" ht.

Round canopy kit for three pendants. Maximum pendant width for three lights is 9" each.



Club

NATURALLY INSPIRED GLASS COMPLEMENTS
THE ARCHING IRONWORK IN THE CLUB VANITY
COLLECTION.

THE CHIC COMBINATION SERVES AS A PERFECT COMPANION TO DARKER WOOD FURNISHINGS WITHIN THE BATH AREA. FEATURES -20 ANTIQUE BRONZE FINISH.



P2055-20





TWO-LIGHT BATH
P2056-20 Antique Bronze
Size: 16" W., 10" ht.
Extends 8-1/2". H/CTR 7-7/8".
Lamps: Two medium base
lamps, each 100w max.

THREE-LIGHT BATH
P2057-20 Antique Bronze
Size: 25-1/8" W., 10" ht.
Extends 8-1/2". H/CTR 7-7/8".
Lamps: Three medium base
lamps, each 100w max.

FOUR-LIGHT BATH
P2058-20 Antique Bronze
Size: 34-3/8" W., 10" ht.
Extends 8-1/2". H/CTR 7-7/8".
Lamps: Four medium base
lamps, each 100w max.





DAZZLE

OFFERING UPSCALE, TRADITIONAL DESIGN

- WITH A TOUCH OF ELEGANCE - DAZZLE

VANITY IS IDEAL FOR USE IN TODAY'S

MONOCHROMATIC AND REFINED INTERIORS.

WITH A CLASSIC SHADE PROFILE AND -09 BRUSHED NICKEL FINISH, THE DAZZLING GLASS CREATES AN INVITING SHIMMER.

ONE-LIGHT BATH

P2050-09 Brushed Nickel Size: 6-7/8" W., 17-5/8" ht. Extends 9-5/8". H/CTR 10-1/4". Lamp: One medium base lamp, 100w max.

TWO-LIGHT BATH

P2051-09 Brushed Nickel Size: 16" W., 10" ht. Extends 8-1/2". H/CTR 7-7/8". Lamps: Two medium base lamps, each 100w max.

THREE-LIGHT BATH

P2052-09 Brushed Nickel Size: 25-1/8" W., 10" ht. Extends 8-1/2". H/CTR 7-7/8". Lamps: Three medium base lamps, each 100w max.



FOUR-LIGHT BATH
P2053-09 Brushed Nickel
Size: 34-3/8" W., 10" ht.
Extends 8-1/2". H/CTR 7-7/8".
Lamps: Four medium base
lamps, each 100w max.



P2051-09

31

Mounts in up position only.

Mounts in up position only.



STATUS



P3402-15 Polished Chrome Size: 13" dia., 8" ht. Lamps: Two medium base lamps, each 60w max.



SEMI-FLUSH CONVERTIBLE P3589-20 Antique Bronze Size: 14-5/8" dia., 12" ht. Overall ht. w/chain 51"; wire 10'. Lamps: Two medium base lamps, each 100w max.

MAIER LED

LED FEATURES

lumens/watt

90+ CRI

• 120v AC, replaceable module • 1211 lumens per module, 71.2

• 3000K color temperature;

Dimmable to 10% brightness with many ELV type dimmers
 Title 24 Compliant

• TM-21 60,000 hr. life

THREE-LIGHT FLUSH MOUNT P3675-2030K9 Antique Bronze

P3675-3030K9 White Size: 18" dia., 5-1/4" ht. Lamps: Three 17w integral LED modules included.



TWO-LIGHT FLUSH MOUNT P3911-2030K9 Antique Bronze

P3911-3030K9 White Size: 14" dia., 4-3/4" ht. Lamps: Two 17w integral LED modules included.



P3910-2030K9 Antique Bronze P3910-3030K9 White Size: 9" dia., 4-3/8" ht. Lamp: One 17w integral LED module included.









P3911-3030K9

P3910-2030K9

See Catalog 131 for Brushed Nickel versions of this LED collection.



CFL Fitters

ONE-LIGHT FLUSH MOUNT

P3408-20WB Antique Bronze P3408-30WB White Size: 7-1/4" dia., 4-5/8" ht. Lamp: One 13w GU24 CFL, included.



TWO-LIGHT FLUSH MOUN P3410-20WB Antique Bronze

P3410-20WB Antique Bronze
P3410-30WB White
Size: 9-1/4" dia., 5-1/8" ht.
Lamps: Two 13w GU24 CFL,
included.





TWO-LIGHT FLUSH MOUNT P3760-20WB Antique Bronze Size: 16-3/4" dia., 5-1/2" ht. Lamps: Two 18w GU24 CFL, included.



ONE-LIGHT FLUSH MOUNT P3764-20WB Antique Bronze Size: 11-1/2" dia., 3-3/4" ht. Lamp: One 13w GU24 CFL, included.




TWO-LIGHT FLUSH MOUNT P3765-20WB Antique Bronze Size: 14" dia., 4-3/4" ht. Lamps: Two 13w GU24 CFL, included.





LED Step Lights 4W 3000K COLOR TEMPERATURE WITH 84+ CRI AND A 120° BEAM SPREAD. LED STEP/WALL LIGHTS ARE AVAILABLE IN A VERTICAL OR HORIZONTAL CONFIGURATION FOR MOUNTING INTO A SINGLE-GANG WALLBOX.



P6827-2030K Antique Bronze
P6827-3130K Black
Louvered horizontal step/wall light.
Wet location listed.
Size: 5-1/4" W., 3-1/2" ht.
Lamp: 4w LED module included.

P6828-2030K Antique Bronze P6828-3130K Black Louvered vertical step/wall light. Wet location listed. Size: 3-1/2" W. , 5-1/4" ht. Lamp: 4w LED module included.

LED Fitters

ONE-LIGHT FLUSH MOUNT P3408-2030K9 Antique Bronze P3408-3030K9 White Size: 7-1/2" dia., 4-11/16" ht. Lamp: One 17w replaceable LED module included.







P3408-3030K9

Stem Kit

P8602-09 Brushed Nickel P8602-20 Antique Bronze Size: 1/2" dia., 24" ht. Includes two 6" and one 12"

P8602-20

stem and chain options.

LED Replacement Lamp progress LED

SKG0905DLED27

G9 5w LED dimmable lamp. 2700K. 350 lumens. Size: 1-1/2" W., 2-1/5" ht.

P5168.....7

P7143.....8

P8403.....28

P8404.....29 **P8602**.....36

P8828.....16

P8829.....16

SKG0905DLED27 . 36



See Catalog 131 for additional

Index

P2051	P3560 20	P4626 26
P2052 31	P3571 9	P4657 8
P2053 31	P3589 32	P4658 9
P2056 30	P3598 11	P4659 19
P2057 30	P3601 11	P4664 15
P2058 30	P3617 22	P4666 15
P2095	P3675 33	P4698 8
P2096	P3700 12	P4701 13
P2097	P3760 34	P4702 12
P2105 23	P3764 34	P4703 13
P2150 14	P3765 34	P4712 19
P2151 14	P3846 26	P4717 4
P2152 14	P3910 33	P4718 3
P2153 14	P3911 33	P4719 5
P2851 27	P3955 15	P4720 7
P2959 27	P3977 25	
P2977 27		P5009 8
P2978 27	P4035 20	P5010 21
P2998 27	P4036 21	P50614
	P4037 21	P5073 11
P3402 32	P4254 18	P5086 12
P3408 34	P4321 22	P5101 17
P3410 34	P4458 25	P5107 17
P3422 12	P4459 25	P5131 15
P3507 20	P4619 26	P5147 25

Every effort has been made to ensure the accuracy of information in this catalog. Progress Lighting reserves the right to make product changes from time to time, without prior notification, which may change the information provided in this catalog. Errors brought to our attention will be corrected in subsequent issues.


UL Listed or Classified or CSA Certified unless otherwise noted.

Bulbs not included with fixtures unless specified. Specifications subject to change without notice.

Metal finishes not specified as "solid" have quality plated or painted finishes.

Finish representations are high resolution digital reproductions, and, while every effort has been made to render colors accurately, they may vary slightly from the actual product, especially hand-painted finishes, due to the nature of hand craftsmanship.

©Progress Lighting 2015 All rights reserved. International Copyright Secured.



36 progresslighting.com